

A-SST-60/49-5

#### **Basic description**

- Busbar systems supports SST-60/49-... are intended for mechanical mounting of 3 or 5 busbars (3L+PE+N) in cable distribution boxes and in LV busbar systems with spacing 60 mm.
- The busbar system supports are universal, and can be used for busbars:
  - thickness: 5 or 10 mm - width:
    - 12, 20, 25 or 30 mm
  - width PE/N: 12 or 20 mm
  - number of busbars: 3 or 3+PE+N.

The package contains:

**OEZ** 

– 1 bracket.

Туре	Order code	Number of busbars	Weight [kg]	Package [pcs]
SST-60/49-3	0EZ:09030	3L	0.140	1
SST-60/49-5	0EZ:09032	3L+PE+N	0.160	1

### Accessories

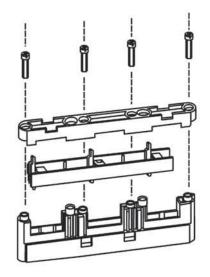
The package contains:

1 cover.

Description	Туре	Order code	Weight [kg]	Package [pcs]
<b>Side cover</b> for SST-60/49-3 busbar systems support	A-SST-60/49-3	0EZ:09031	0.030	1
<b>Side cover</b> for SST-60/49-5 busbar systems suppors	A-SST-60/49-5	0EZ:10405	0.040	1

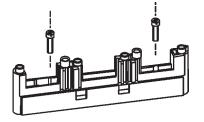
#### Dimensions

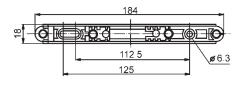
SST-60/49-3

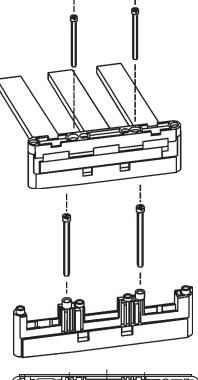


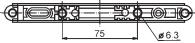
### Dimensions

Methods of mounting SST-60/49-3 in the switchboard with two screws M6



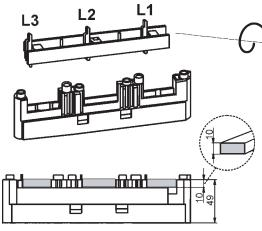






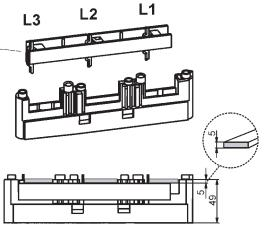
SST-60/49-3

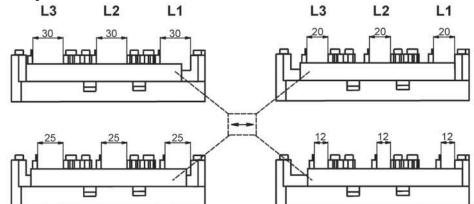
Busbar thickness setting



**Busbar width setting** 



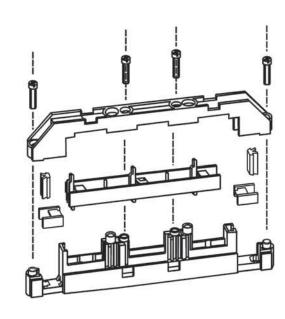




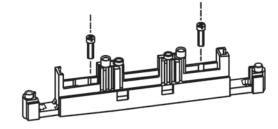
◀

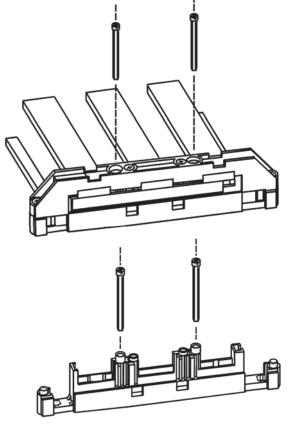
### Dimensions

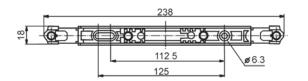
SST-60/49-5

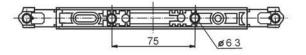


Methods of mounting SST-60/49-5 in the switchboard with two screws M6





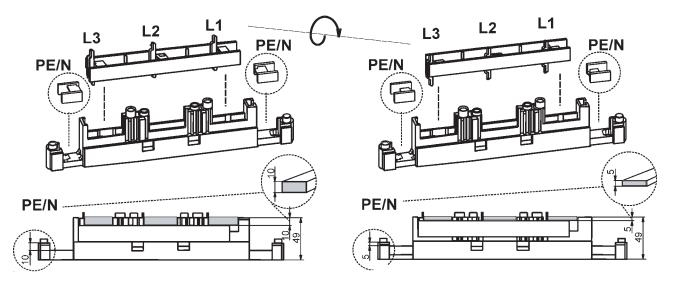




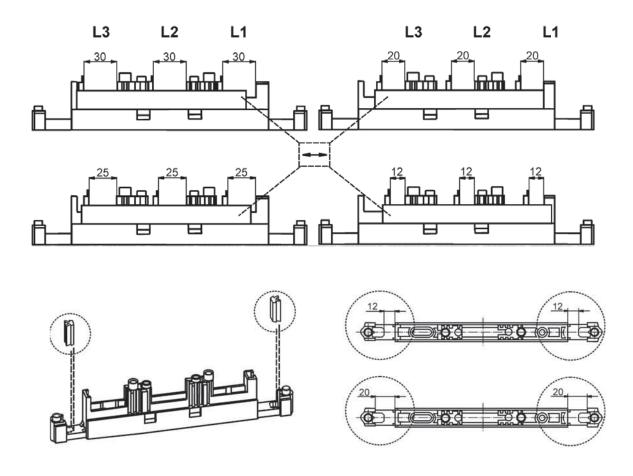
### Dimensions

SST-40/69-5

Busbar thickness setting



**Busbar width setting** 



◀